Criteria Assessment Local Roads and Community Infrastructure Program

Friday, November 12, 2021

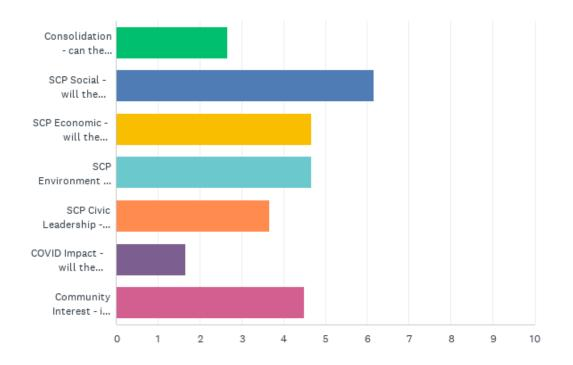
6

Total Responses

Date Created: Thursday, November 04, 2021

Complete Responses: 6

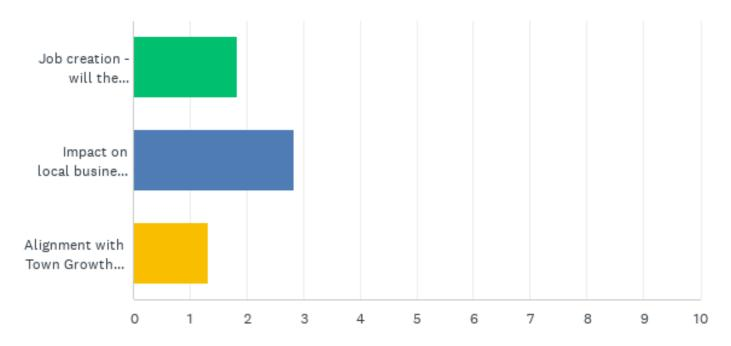
Q1: Criteria - PoliticalPlease rank the following criteria from the most important (first) to the least (last)



Q1: Criteria - PoliticalPlease rank the following criteria from the most important (first) to the least (last)

1 16.67% 1 50.00% 3	2 0.00% 0 33.33% 2	0.00% 0	0.00%	5 16.67% 1	6 33.33% 2	7 33.33% 2	TOTAL 6	SCORE 2.67
50.00%	33.33%	0.00%	0				6	2.67
		U	16.67%	0.00%	0.00%	0.00%	6	6.17
16.67% 1	0.00%	50.00%	0.00%	33.33% 2	0.00%	0.00%	6	4.67
0.00%	33.33% 2	33.33% 2	16.67% 1	0.00%	16.67% 1	0.00%	6	4.67
16.67%	0.00%	0.00%	16.67%	50.00%	16.67% 1	0.00% 0	6	3.67
0.00%	0.00%	0.00%	16.67%	0.00%	16.67% 1	66.67% 4	6	1.67
0.00%	33.33% 2	16.67%	33.33% 2	0.00%	16.67%	0.00%	6	4.50
	0.00% 0 116.67% 1	0.00% 33.33% 0 2 16.67% 0.00% 1 0 0.00%	0.00% 33.33% 33.33% 2 2 2 2 1 16.67% 0.00%	0.00% 33.33% 33.33% 16.67% 1.66% 1.00% 0.00% 1.66% 1.00% 1.66% 1.00% 0.00% 1.66% 1.00% 1.66% 1.00% 1.66% 1.00% 1.66% 1.00% 1.66% 1.00% 1.66% 1.00% 1.66% 1.00% 1.66% 1.00% 1.00% 1.66% 1.00% 1.00% 1.66% 1.00% 1.0	0.00% 33.33% 33.33% 16.67% 0.00% 0 2 2 1 0 0 0 0 0 0 0 0 0 0 0 0 0 0 0 0	0.00% 33.33% 33.33% 16.67% 0.00% 16.67% 1 0 0 0 1 1 0 0 1 1	0.00% 33.33% 33.33% 16.67% 0.00% 16.67% 0.00% 16.67% 0.00% 16.67% 0.00% 16.67% 0.00% 10.00% 10.00% 16.67% 0.00% 16.67% 0.00% 10.00% 16.67% 0.00% 16.67% 0.00% 16.67% 0.00% 16.67% 0.00% 16.67% 0.00% 16.67% 0.00% 16.67% 0.00% 16.67% 0.00% 16.67% 0.00% 16.67% 0.00% 33.33% 16.67% 33.33% 0.00% 16.67% 0.00% 16.67% 0.00%	0.00% 33.33% 33.33% 16.67% 0.00% 16.67% 0.00% 0 6 16.67% 0.00% 16.67% 0.00% 0 6 16.67% 0.00% 16.67% 0.00% 0.00% 16.67% 0.00% 16.67% 0.00% 16.67% 0.00% 16.67% 0.00% 16.67% 0.00% 16.67% 0.00% 16.67% 0.00% 16.67% 0.00% 16.67% 0.00% 16.67% 0.00% 16.67% 0.00% 0.00% 16.67% 0.00% 16.67% 0.00% 0.00% 16.67% 0.00% 16.67% 0.00% 0.00% 16.67% 0.00% 16.67% 0.00%

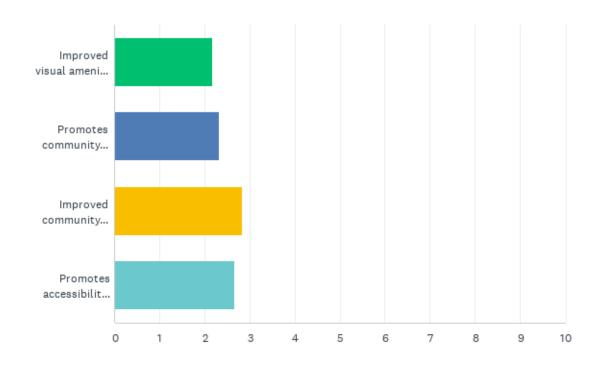
Q2: Criteria - EconomicPlease rank the following criteria from most important (first) to least (last).



Q2: Criteria - EconomicPlease rank the following criteria from most important (first) to least (last).

	1	2	3	TOTAL	SCORE
Job creation - will the project support the creation of local jobs (LRCI PRIORITY)	16.67% 1	50.00% 3	33.33% 2	6	1.83
Impact on local business - does work occur close or adjacent to local businesses and will improve the use and functionality of the trading environment?	83.33% 5	16.67% 1	0.00% 0	6	2.83
Alignment with Town Growth Areas - does the project promote Town Growth Areas?	0.00%	33.33% 2	66.67% 4	6	1.33

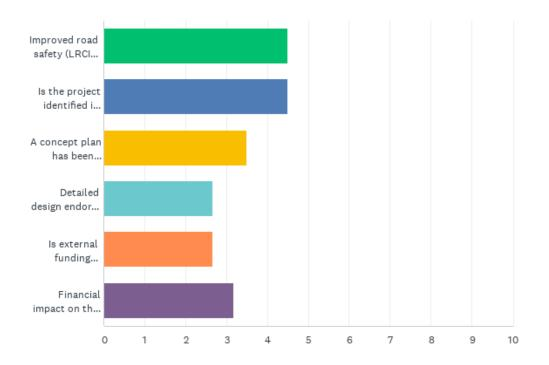
Q3: Criteria - SocialPlease rank the following criteria from most important (first) to least (last)



Q3: Criteria - SocialPlease rank the following criteria from most important (first) to least (last)

	1	2	3	4	TOTAL	SCORE
Improved visual amenity - does the project enhance the Town's assets and areas? (LRCI PRIORITY)	16.67% 1	33.33% 2	0.00% 0	50.00% 3	6	2.17
Promotes community social health and well being	0.00% 0	33.33% 2	66.67% 4	0.00% 0	6	2.33
Improved community connectivity by supporting the transport strategy vision for livable inner-city community	50.00% 3	16.67% 1	0.00% 0	33.33% 2	6	2.83
Promotes accessibility and inclusion (LRCI PRIORITY)	33.33% 2	16.67% 1	33.33% 2	16.67% 1	6	2.67

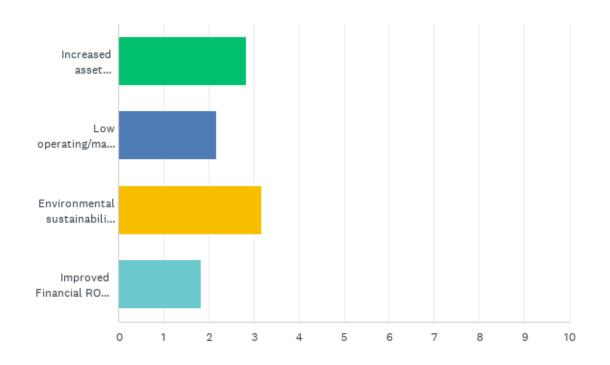
Q4: Criteria - TechnicalPlease rank the following criteria from most important (first) to least (last)



Q4: Criteria - TechnicalPlease rank the following criteria from most important (first) to least (last)

	1	2	3	4	5	6	TOTAL	SCORE
Improved road safety (LRCI PRIORITY)	33.33% 2	16.67% 1	16.67% 1	33.33% 2	0.00% 0	0.00%	6	4.50
Is the project identified in the forward capital works program as a priority or new initiative?	33.33% 2	33.33% 2	16.67% 1	0.00%	0.00%	16.67% 1	6	4.50
A concept plan has been endorsed by Council	16.67% 1	0.00%	16.67% 1	50.00% 3	16.67% 1	0.00%	6	3.50
Detailed design endorsed by Council and ready for tender documentation	0.00%	16.67% 1	16.67% 1	0.00%	50.00%	16.67% 1	6	2.67
Is external funding available?	0.00%	16.67% 1	16.67% 1	16.67% 1	16.67% 1	33.33% 2	6	2.67
Financial impact on the Town (under \$2m)	16.67% 1	16.67% 1	16.67% 1	0.00%	16.67% 1	33.33%	6	3.17

Q5: Criteria - SustainabilityPlease rank the following criteria from most important (first) to least (last).



Q5: Criteria - SustainabilityPlease rank the following criteria from most important (first) to least (last).

	1	2	3	4	TOTAL	SCORE
Increased asset sustainability - does the project result in renewal of Town assets?	33.33% 2	33.33% 2	16.67% 1	16.67% 1	6	2.83
Low operating/maintenance - the project will result in little impact to future operating and maintenance costs	16.67% 1	16.67% 1	33.33% 2	33.33% 2	6	2.17
Environmental sustainability initiatives - supports the implementation of the Town's Urban Forest Strategy and Climate Emergency Plan	50.00% 3	33.33% 2	0.00% 0	16.67% 1	6	3.17
Improved Financial ROI - will the delivery of this project have a financial return on investment for the Town?	0.00%	16.67% 1	50.00%	33.33% 2	6	1.83